



SCIENTIFIC COMMITTEE

DRAFT MINUTES OF THE 7th MEETING OF THE CROSS-CUTTING WORKING GROUP ON BENCHMARK DOSE

Held on 20-21 September 2021 via web conference

(Agreed on 24 November 2021)

Participants

• Working Group Members:

Marc Aerts

Diane Benford

Lutz Edler

Thorhallur Halldorsson

Salomon Sand

Josef Schlatter (Chair)

EFSA:

SCER Unit: Bernard Bottex AMU Unit: Jose Cortiñas Abrahantes BIOCONTAM Unit: Marco Binaglia

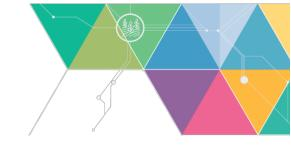
1. Welcome and apologies for absence

The Chair welcomed the participants and informed them about the resignation of Dr. Wim Mennes from the working group. The Chair of the FAF Panel suggested Dr. Matthew Wright to replace him and ensure that the current update of the BMD guidance addresses FAF Panel's needs. The Se cretariat has started the procedure to add Dr. Wright to the working group so that he can participate to the next meeting (end of November 2021).

2. Adoption of agenda

The agenda was adopted without changes.





3. Declarations of Interest of Working Groups members

In accordance with EFSA's Policy on Independence¹ and the Decision of the Executive Director on Competing Interest Management^{2,} EFSA screened the Annual Declarations of Interest filled out by the Working Group members invited to the present meeting. No Conflicts of Interest related to the issues discussed in this meeting have been identified during the screening process, and no interests were declared orally by the members at the beginning of this meeting.

4. Adoption of Minutes

The minutes of the previous meeting held via webconference on 26 May 2021 were agreed and will be published on the EFSA website.

5. Scientific topic(s) for discussion

5.1. Update of the SC guidance on the use of the benchmark dose approach in risk assessment³.

The meeting was dedicated to agreeing on the content of section 2.6 of the document (guidance on how to apply the BMD approach). The problem formulation step (selection of data / possible critical endpoints) has been expanded and now contains additional guidance on:

- The need to consider whether prior information is available for the endpoints that could help constructing informative priors for some of the model parameters,
- how to select a biologically relevant BMR for the endpoints considered,
- how to determine whether the data available are suitable for dose-response modelling, and how to deal with datasets whose dose-response deviate at high dose(s).

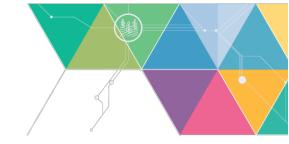
The BMD model averaging under the Bayesian framework and the difference with the previous frequentist approach will be illustrated with an example describing how the BMD and its confidence/credible interval are calculated using the three possible approaches (frequentist, Bayesian with uninformative priors, Bayesian with informative priors).

The section discussing possible options in case of an unpractical BMDL will be expanded. Rather than going back immediately to the NOAEL, the possibility of using the BMD estimate as reference point, looking at its most likely position compared to the doses tested will be considered.

¹ <u>http://www.efsa.europa.eu/sites/default/files/corporate_publications/files/policy_independence.pdf</u>

² http://www.efsa.europa.eu/sites/default/files/corporate_publications/files/competing_interest_management_17.pdf ³ http://registerofquestions.efsa.europa.eu/rogFrontend/questionLoader?question=EFSA-Q-2020-00137





6. Next meeting(s)

As per EFSA Management decision, all meetings until end of 2021 will be held on virtual mode (Teams meetings)

• 24-25 November 2021, from 9.30 on the 24th to 13.00 on 25th.





SCIENTIFIC COMMITTEE

MINUTES OF THE 6th MEETING OF THE CROSS-CUTTING WORKING GROUP ON BENCHMARK DOSE

Held on 26 May 2021 via web conference

(Agreed on 20 September 2021)

Participants

Working Group Members:

Marc Aerts

Diane Benford

Lutz Edler

Thorhallur Halldorsson

Wim Mennes

Salomon Sand

Josef Schlatter (Chair)

Ziv Shkedy

EFSA:

SCER Unit: Bernard Bottex, Georgia Gkrintzali AMU Unit: Jose Cortiñas Abrahantes BIOCONTAM Unit: Marco Binaglia

1. Welcome and apologies for absence

The Chair welcomed the participants, and in particular Dr. Ziv Shkedy (from Hasselt University) who just joined the working group. A tour de table was organised for the various members of the working group to introduce themselves

2. Adoption of agenda

The agenda was adopted without changes.





3. Declarations of Interest of Working Groups members

In accordance with EFSA's Policy on Independence¹ and the Decision of the Executive Director on Competing Interest Management^{2,} EFSA screened the Annual Declarations of Interest filled out by the Working Group members invited to the present meeting. No Conflicts of Interest related to the issues discussed in this meeting have been identified during the screening process, and no interests were declared orally by the members at the beginning of this meeting.

4. Scientific topic(s) for discussion

4.1. Update of the SC guidance on the use of the benchmark dose approach in risk assessment³,

4.1.1. Update of the guidance

The working group reviewed the progress made with the update of the guidance on BMD. The following modifications were agreed:

- An introductory chapter, describing the purpose of the following sections will be added to the document
- Figure 1 (section 2.3.2) will be redesigned on a log-dose scale
- Special attention was paid to section 2.5 describing the statistical methodology behind the BMD approach. While it was acknowledged that the guidance should describe in a transparent manner the statistics behind the BMD approach used by EFSA, it was reminded that the most important section for the guidance is section 2.6, providing guidance on how to apply the BMD approach in EFSA assessments; as such, section 2.5 should be kept as short and simple (written in layman language) as possible. More advanced statistical considerations should be described in the annexes. A table with all the models included by default in the BMD analysis will be added to section 2.5
- Section 2.6: with the introduction of Bayesian model averaging, the problem formulation step gets greater importance with the identification of possible critical endpoints worth modelling, and the search for information (informative priors for (some of) the model parameters) that could help for the Bayesian model averaging. In the absence of such prior information, Bayesian model averaging will be performed with uninformed priors.
- Section 2.6 will be expanded with a section guiding further the reader on how to decide whether data are suitable for BMD modelling. This question should be considered also as part of the problem formulation, i.e. before starting the actual dose-response modelling.
- Section 2.6: the question of flexibility around the application of the decision tree could not be properly discussed due to lack of time and will be clarified at the next working group meeting. For example, when data are not suitable for BMD modelling, should then the NOAEL approach be directly considered or should single models be considered?

¹ <u>http://www.efsa.europa.eu/sites/default/files/corporate_publications/files/policy_independence.pdf</u>

² <u>http://www.efsa.europa.eu/sites/default/files/corporate_publications/files/competing_interest_management_17.pdf</u>

³ <u>http://registerofquestions.efsa.europa.eu/rogFrontend/questionLoader?question=EFSA-Q-2020-00137</u>





5. Next meeting(s)

As per EFSA Management decision, all meetings until end of 2021 will be held on virtual mode (Teams meetings)

- 20-21 September 2021, from 14.00 on the 20^{th} to 17.00 on 21^{st} 24-25 November 2021, from 9.00 on the 24^{th} to 13.00 on 25^{th} •
- ٠





SCIENTIFIC COMMITTEE

MINUTES OF THE 5th MEETING OF THE CROSS-CUTTING WORKING GROUP ON BENCHMARK DOSE

Held on 24 February 2021 via web conference

(Agreed on 17 March 2021)

Participants

Working Group Members:

Marc Aerts

Diane Benford

Lutz Edler

Thorhallur Halldorsson

Wim Mennes

Salomon Sand

Josef Schlatter (Chair)

EFSA:

SCER Unit: Bernard Bottex AMU Unit: Jose Cortiñas Abrahantes BIOCONTAM Unit: Marco Binaglia

1. Welcome and apologies for absence

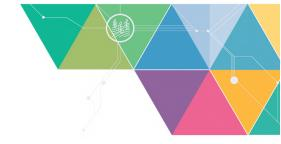
The Chair welcomed the participants.

2. Adoption of agenda

The agenda was adopted without changes.

3. Declarations of Interest of Working Groups members





In accordance with EFSA's Policy on Independence¹ and the Decision of the Executive Director on Competing Interest Management^{2,} EFSA screened the Annual Declarations of Interest filled out by the Working Group members invited to the present meeting. No Conflicts of Interest related to the issues discussed in this meeting have been identified during the screening process, and no interests were declared orally by the members at the beginning of this meeting.

4. Scientific topic(s) for discussion

4.1. Update of the SC guidance on the use of the benchmark dose approach in risk assessment.

4.1.1. Update of the guidance

Participants discussed the structure of the document and clarified a number of pending issues for the drafting of the guidance.

It was clarified that the updated guidance will have two main objectives:

- An educational part, with sections 2.1 to 2.4 intended to provide the reader with a general knowledge about the benchmark dose approach and its use in regulatory assessment
- The guidance itself (section 2.5) intended to guide step-by-step the reader on how to perform the BMD analysis. It was agreed that all technical sections will be moved to the Annexes and replaced by a layman section on the maths and statistical background.

An introductory section will be added under "interpretation of the terms of reference", explaining the reason for the update of the guidance, which sections have been modified and what is pending (e.g. guidance on modelling of epi data);

The working group went through the various sections of the document:

- Section 2.3.2: the figure will be reconstructed, using BMR=x, BMDLx, BMDUx, BMDx, the Y axis will be shifted to the right (towards the zero dose), the triangle and standard deviation at dose zero will be moved a bit down, and the numbers will be removed from the axis (except the zero dose); a sentence will be added explaining that for illustration purpose, only one model is represented, while model averaging consists in fitting several models to the considered dataset;
- Sections 2.4.1, 2.4.2 and 2.4.3 will be merged; a layman section on the maths/statistics behind the BMD approach will be added.
- Section 2.5: Table 5 of the BMDS user guide³ (and chapter 5 of EHC240) propose 5 different definitions of the BMD, while the 2017 EFSA guidance uses only 1 definition; based on past experience, the relative deviation is the most used, while other definitions would make sense in specific settings. Agreement was made to still use the relative deviation as default definition,

¹ <u>http://www.efsa.europa.eu/sites/default/files/corporate_publications/files/policy_independence.pdf</u>

² <u>http://www.efsa.europa.eu/sites/default/files/corporate_publications/files/competing_interest_management_17.pdf</u>

³ See <u>BMDS 3.2 User Guide (epa.gov)</u>





giving the possibility to use the other definitions in the future. The other 4 definitions will be listed in a separate table.

- Section 2.5.1: a section will be added explaining the suitability of data for dose response modelling; data are often re-used for a purpose (dose-response modelling) that was not initially anticipated. It is therefore needed to consider whether these data are suitable for BMD analysis. Some criteria to consider will be listed, checking the corresponding section of EHC240 chapter 5
- Section 2.5.3: general families of models that can be fitted to both continuous and quantal data will be defined. Both normal and log-normal distribution will be assumed by default for continuous data. These models deviate from the ones used by BMDS in the fact that the Latent variable, linear and polynomial models are excluded from the default set of models. It was clarified that having differences between EFSA and US-EPA on the models to be fitted will not necessarily be a problem with the use of model averaging as the recommended approach. Agreement was made to include all the monotonic models in the default set of models. The other models (linear, polynomial, power) will be added for future application (modelling of epi data, NMDR) but remain "switched-off" for the time being. To avoid any confusion, they will be presented in a separate table.
- **Decision tree:** the 2017 EFSA decision tree will be modified to advocate Bayesian model averaging; the possibility to go for frequentist model averaging will be maintained. The advantage of moving to Bayesian model averaging in terms of time saving will be highlighted. In order to align the EFSA guidance with EHC240 chapter 5, a section discussing when to use the NOAEL/LOAEL approach, or proposing an alternative approach in case the BMD analysis turns out to be unsuitable will be added.
- Section on Bayesian method: uninformative priors will be used by default, with the possibility given to use more informative priors. Examples/illustrations will be needed to show how informative priors improve the results of the BMD analysis. General principles and guidance will be provided when priors are based on scientific sources.

5. Next steps and actions

- The views of the Scientific Committee will be sought at the next Plenary meeting whether the terminology "reference point" or "point of departure" should be used throughout the document.
- All contributions to be uploaded on Teams by 15 April 2021 at the latest

6. Next meeting(s)

- 26 May 2021, from 10.00 to 13.00 and from 14.00 to 17.00; webconference; the BMD analysis tool will be presented
- 20-21 September 2021, from 14.00 on the 20th to 17.00 on 21st; Parma
- 24-25 November 2021, from 9.00 on the 24th to 13.00 on 25th; Parma





SCIENTIFIC COMMITTEE

MINUTES OF THE 4th MEETING OF THE CROSS-CUTTING WORKING GROUP ON BENCHMARK DOSE

Held on 14 December 2020 via web conference

(Agreed on 31 December 2020)

Participants

Working Group Members:

Marc Aerts

Diane Benford

Lutz Edler

Thorhallur Halldorsson

Wim Mennes

Salomon Sand

Josef Schlatter (Chair)

EFSA:

SCER Unit: Bernard Bottex AMU Unit: Jose Cortiñas Abrahantes CONTAM Unit: Marco Binaglia

1. Welcome and apologies for absence

The Chair welcomed the participants and informed them about the resignation of Dr. Wout Slob from the working group because of retirement.

2. Adoption of agenda

The agenda was adopted without changes.





3. Declarations of Interest of Working Groups members

In accordance with EFSA's Policy on Independence¹ and the Decision of the Executive Director on Competing Interest Management^{2,} EFSA screened the Annual Declarations of Interest filled out by the Working Group members invited to the present meeting. No Conflicts of Interest related to the issues discussed in this meeting have been identified during the screening process, and no interests were declared orally by the members at the beginning of this meeting.

4. Scientific topic(s) for discussion

4.1. Update of the SC guidance on the use of the benchmark dose approach in risk assessment³.

4.1.1. Update on the situation

Participants were informed about developments that took place since the last working group meeting (19&20 May 2020). The update of the guidance and the implementation of Bayesian model averaging in the EFSA Platform for BMD analysis have been put on hold because of a disagreement between EFSA and RIVM on two main issues:

- EFSA's request to consider both normal and log-normal distribution assumptions without prior constraints on the model parameters as default, while RIVM wants to use only the log-normal distribution assumption
- EFSA wants to use a model framework with as many models as possible for the purpose of model averaging, while RIVM wants a model framework with only analogous models.

A meeting was organised on 18 November 2020 between EFSA, RIVM, Hasselt University, the US EPA and the main Rapporteur of the updated Chapter 5 of WHO-IPCS Environmental Health Criteria 240 (EH.C240) to try and find a solution but turned out unsuccessful. Following this meeting, EFSA and RIVM decided to stop their collaboration for the implementation of Bayesian model averaging.

The working group was finally informed that the update of the guidance on the use of BMD in risk assessment is now 6-months behind schedule.

4.1.1. Update of the guidance

Participants were reminded that the mandate given to the working group is to update rapidly the 2017 guidance document in order to align it with the updated chapter 5 of EHC 240.

The working group went through the various sections of the document, identified those to be updated and distributed the tasks among the working group members.

¹ <u>http://www.efsa.europa.eu/sites/default/files/corporate_publications/files/policy_independence.pdf</u>

² <u>http://www.efsa.europa.eu/sites/default/files/corporate_publications/files/competing_interest_management_17.pdf</u>

³ <u>http://registerofquestions.efsa.europa.eu/roqFrontend/questionLoader?question=EFSA-Q-2020-00137</u>



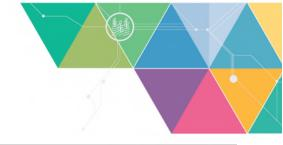


5. Next meeting(s)

- 24 February 2021, from 10.00 to 13.00 and from 14.00 to 17.00; webconference
- 26 May 2021, from 10.00 to 13.00 and from 14.00 to 17.00; webconference

Two physical meetings (1.5 days, Parma) will be organised in the second part of the year, one around September, the other one around November. A Doodle poll will be sent by the Secretariat to identify availability.





SCIENTIFIC COMMITTEE

MINUTES OF THE 3rd MEETING OF THE CROSS-CUTTING WORKING GROUP ON BENCHMARK DOSE

Held on 19 and 20 March 2020 via web conference

(Agreed on 3 June 2020)

This meeting, originally scheduled as a physical meeting, was converted into a teleconference to avoid traveling to EFSA in line with the measures established to reduce the risk of coronavirus infection.

Participants

- Working Group Members:
 - Marc Aerts
 - Diane Benford
 - Lutz Edler
 - Thorhallur Halldorsson
 - Wim Mennes
 - Salomon Sand
 - Josef Schlatter (Chair)
 - Wout Slob
- EFSA:

SCER Unit: Bernard Bottex AMU Unit: Jose Cortiñas Abrahantes CONTAM Unit: Marco Binaglia

1. Welcome and apologies for absence

The Secretariat welcomed the participants. It was reminded that the mandate of this working group is to align the SC guidance on the use of the benchmark dose approach in risk assessment with the updated chapter 5 of WHO IPCS EHC 240 and to harmonise as far as possible the EFSA approach for BMD analysis with the approach(es) used by EFSA Partners. This includes:

• Introduction of the assumption that data can be normally distributed

- Further guidance on biologically-based BMR selection
- Harmonisation of the models to be fitted to the data
- Bayesian model averaging as the preferred approach
- Further guidance on how to deal with "difficult" datasets not providing a suitable BMDL BMD confidence interval.

2. Adoption of agenda

The agenda was adopted without changes.

3. Declarations of Interest of Working Groups members

In accordance with EFSA's Policy on Independence¹ and the Decision of the Executive Director on Competing Interest Management^{2,} EFSA screened the Annual Declarations of Interest filled out by the Working Group members invited to the present meeting. No Conflicts of Interest related to the issues discussed in this meeting have been identified during the screening process, and no interests were declared orally by the members at the beginning of this meeting.

4. Scientific topic(s) for discussion

4.1. Update of the SC guidance on the use of the benchmark dose approach in risk assessment³.

In order to harmonise with Chapter 5 of WHO IPCS EHC240 and with the guidance of the US EPA, possibility will be given to assume a normal distribution, in addition to the log-normal distribution recommended in the current guidance document for continuous endpoints, although there was no full consensus in the WG on the desirability of that option. Under the assumption of a log-normal distribution of the endpoint, the dose-response model DRM(x) will be defined as DRM(x) = $e^{\mu(x)}$, while under the assumption of a normal distribution of the endpoint, the dose-response model DRM(x) will be defined as DRM(x) = $e^{\mu(x)}$, while as DRM(x) = $\mu(x)$. The consequences of introducing the normal-distribution assumption, e.g. on the way the parameters of the models can be interpreted from a toxicological point of view, are still to be clarified and agreed by the working group.

The working group also agreed on the BMR being defined as a percent change "q", which could be derived for a fixed response threshold or in relation to the maximum response expected for that endpoint.

The working group also reviewed the progress re. the definition and testing of a unified set of models that can be used indifferently whether the data are continuous or quantal.

5. Next steps and timeframe

The working group identified the following issues to be clarified / sections to be updated in the guidance document:

² http://www.efsa.europa.eu/sites/default/files/corporate_publications/files/competing_interest_management_17.pdf

¹ <u>http://www.efsa.europa.eu/sites/default/files/corporate_publications/files/policy_independence.pdf</u>

³ <u>http://registerofquestions.efsa.europa.eu/roqFrontend/questionLoader?question=EFSA-Q-2020-00137</u>

- **Use of the BMD approach for epidemiological data**: The SC guidance on BMD will clearly state that the principles outlined in this document are applicable to epidemiological data but the document's scope is the modelling of experimental animal data. Important considerations for epi data will be addressed later.
- **NOAEL vs. BMD:** The possibility to shorten the current section in the main text will be explored and discussed at the next working group meeting. The usefulness of the current text for training purpose was acknowledged.
- **Exposed controls:** Following the specific question received from the CONTAM Panel in relation to the assessment of PFAS (see minutes 1st meeting of the cross-cutting working group on BMD), the working group identified the need to clarify better in the guidance how to deal with datasets with no zero exposure (background response estimated by extrapolation).
- **Excluding datapoints from the BMD analysis:** the guidance will describe and explain clearly if/when data points can be excluded from a dataset when doing a BMD analysis.
- Risk characterisation / BMD confidence interval: further guidance will be provided on how to deal with datasets leading to BMDLs and/or BMD confidence intervals not suitable for Risk Manager's needs (i.e. BMDL too low or BMD confidence interval too large).
- **Potency comparison:** the current section will be further expanded, including discussion on differences in sensitivity
- **Ordinal data:** The current guidance is focussing on continuous and quantal data. Further details will be added regarding the BMD analysis of ordinal data.
- **Specification of BMR:** The section will be redrafted, following the decision tree of the updated chapter 5 of WHO IPCS EHC 240, i.e. start with Tier 1 (use of internationally agreed BMRs (percent change), which should be biologically based), then Tier 2 (expert decision on the BMR to be used). The statistics-based tools available to suggest possible values for q (1 SD, hybrid approach, ES-theory, etc.) will be briefly introduced.
- **Model formulation:** Easy-to-read sections describing the unified set of models and introducing Bayesian model averaging as the preferred approach for BMD analysis will be drafted.

6. Next meeting(s)

- 1 & 2 September 2020, starting at 10.00 on the 1st and finishing at 12.30 on the 2nd; webconference
- 17 & 18 November 2020, starting at 10.00 on the 17th and finishing at 12.30 on the 18th; webconference





SCIENTIFIC COMMITTEE

MINUTES OF THE 2nd MEETING OF THE CROSS-CUTTING WORKING GROUP ON BENCHMARK DOSE

Held on 12th March 2020 via web conference

(Agreed on 25 March 2020)

Participants

- Working Group Members:
 - Marc Aerts
 - Lutz Edler
 - Thorhallur Halldorsson
 - Wim Mennes
 - Salomon Sand
 - Josef Schlatter
 - Wout Slob
- EFSA:
 SCER Unit: Bernard Bottex
 AMU Unit: Jose Cortiñas Abrahantes

1. Welcome and apologies for absence

The Secretariat welcomed the participants. Apologies were received from Diane Benford.

2. Adoption of agenda

The agenda was adopted without changes.

3. Declarations of Interest of Working Groups members





In accordance with EFSA's Policy on Independence¹ and the Decision of the Executive Director on Competing Interest Management^{2,} EFSA screened the Annual Declarations of Interest filled out by the Working Group members invited to the present meeting. No Conflicts of Interest related to the issues discussed in this meeting have been identified during the screening process, and no interests were declared orally by the members at the beginning of this meeting.

4. Scientific topic(s) for discussion

4.1. Update of the SC guidance on the use of the benchmark dose approach in risk assessment³.

The working group was updated on the developments re. dose response assessment methods since the publication of the last version of the SC guidance on BMD (January 2017). In this respect, a summary of the ongoing update of the chapter 5 of WHO/IPCS Environmental Health Criteria 240 was given. This chapter was drafted by an international group of experts with the aim to reach consensus on how to perform dose response assessment and benchmark dose modelling.

The Scientific Committee was requested to update its guidance on the use of the benchmark dose in risk assessment, so that the approach recommended to EFSA Panels and Units is in line with the WHO document.

The working group distributed the various sections of the SC Guidance among its members, with the task to start updating them for the next meeting.

5. Next meeting(s)

A Doodle poll will be circulated to fix the meeting dates for 2020.

¹ <u>http://www.efsa.europa.eu/sites/default/files/corporate_publications/files/policy_independence.pdf</u>

² <u>http://www.efsa.europa.eu/sites/default/files/corporate_publications/files/competing_interest_management_17.pdf</u> ³ <u>http://registerofquestions.efsa.europa.eu/rogFrontend/questionLoader?question=EFSA-Q-2020-00137</u>



Minutes of the 1st meeting of the EFSA Cross-Cutting Working Group on Benchmark Dose

Held on 5 and 6 September 2019 in Parma (Agreed on 23 September 2019)

Participants

Working Group Members:

- Marc Aerts
- Diane Benford¹
- Lutz Edler
- Thorhallur Halldorsson
- Wim Mennes
- Salomon Sand²
- Josef Schlatter
- Wout Slob²

EFSA

- Marco Binaglia
- Bernard Bottex (Chair)
- Jose Cortiñas Abrahantes

¹ Attended via webconference both days

 $^{^2}$ Attended via webconference on day 1



1. Welcome and apologies for absence

The Chair welcomed the participants.

2. Adoption of agenda

The agenda was adopted without changes.

3. Declarations of Interest of Working Groups members

In accordance with EFSA's Policy on Independence and Scientific Decision-Making Processes³ and the Decision of the Executive Director on Declarations of Interest⁴, EFSA screened the Annual Declaration of Interest and the Specific Declaration of Interest filled in by the working group members invited for the present meeting. No Conflicts of Interest related to the issues discussed in this meeting have been identified during the screening process or at the Oral Declaration of Interest at the beginning of this meeting.

³ <u>http://www.efsa.europa.eu/en/keydocs/docs/independencepolicy.pdf</u>

⁴ <u>http://www.efsa.europa.eu/en/keydocs/docs/independencerules2014.pdf</u>



4.Scientific topic(s) for discussion

The EFSA Cross-Cutting Working Group on Benchmark Dose has received a request for assistance from the Chair of the CONTAM Panel in relation to the ongoing assessment of polyfluoroalkyl substances (PFAs) in food. The cross-cutting working group is more specifically requested to provide advice on the following issues:

- Adequacy of using 102 points (groups of four children) instead of deciles for the modelling
- How to perform dose-response modelling in absence of control group with zero exposure. Proposal has been made by the CONTAM Panel to use dose scaling (subtracting the lowest concentration from each observation).

Three datasets have been provided: the Grandjean et al. (2012) study, looking at the association between serum concentrations of perfluorooctanesulfonic acid (PFOS) in children and reduced antibody response following vaccination; and two animal studies, Peden-Adams et al. (2008) and Dong et al. (2009), both studies showing a dose-related suppression of humoral immunity in mice exposed to PFOS.

4.1 Use of 102 groups of 4 children as 102 individual data points

The working group confirmed the added value of using the 102 points instead of deciles, as the more points are available for fitting mathematical models, the less model uncertainty one will get.

Considering the fact that these 102 points are actually groups of 4 children showing similar exposure levels to PFOS, a member of the crosscutting working group performed a small simulation (see annex) looking at the impact of ignoring the information on standard deviation within each group for linear models considering the responses to be normally distributed with constant variance. The working group indeed anticipated that the loss of information because modelling less data (102 instead of 440, i.e. broader intervals) is compensated by the grouping of 4 points in one (variability is shrinked given that the means per group is used). The simulation confirmed that, under the setting of the simulation, ignoring the information on standard deviations within each group does not substantially change the estimation of the dose-response parameters (intercept and slopes). Of course, having individual data is to be preferred case, as particular model assumptions (e.g. normality in any assumptions) cannot be checked on grouped data.

4.2 Modelling datasets with no zero exposure

In order to evaluate dose-response data (e.g. by dose-response modelling as described in the SC guidance on the use of the benchmark dose



approach in risk assessment), the datasets should preferably be composed of a control group (effect measured at zero exposure) and a number of tested doses, such that the resulting Reference Point (or Point of Departure) falls within the observed dose range or is close to the applied non-zero doses.

For the three datasets provided by CONTAM, the lowest observed PFOS serum concentration levels are always greater than zero. The absence of controls with zero PFOS in serum implies that the background response is estimated by extrapolation. In most datasets, this model-dependent estimate is highly uncertain, and hence the estimated BMD is highly uncertain as well.

4.2.1 Use of dose scaling

The working group disagreed with the approach taken by the Panel, consisting in subtracting the lowest concentration from each observation. The lowest PFOS observation is study-dependent, and will be different should the same study be repeated in exactly the same conditions. As a consequence, the Reference Point and resulting Health-Based Guidance Value (HBGV) derived from this dataset will also be study-dependent.

4.2.2 Proposed solution

The working group underlined from the beginning the importance of providing a solution on the methodology to be applied, instead of a dataset-specific solution, so that the same approach can be applied consistently by the EFSA Panels and Units, should the same issue occur in the future.

Considering point 4.2.1 of these minutes, as well as the two decision trees on how to perform dose-response modelling presented in the EFSA guidance on benchmark dose and currently being developed by WHO for its updated chapter 5 on dose response assessment of WHO/IPCS EHC 240, the working group suggests the following stepwise approach for datasets without zero exposure:

 Ahead of any consideration of the data available, is it possible to identify a dose of reference (Dref), in this particular case, a level of exposure to PFOS that is not associated with any particular adverse effect? This Dref is based on prior knowledge. If such a Dref is available, it will be used as "zero dose" for the modelling. The value of the Dref for a specific endpoint is fixed until new information has been generated that justify modifying this value. As a reminder, the identification of the BMR (e.g., for the Grandjean et al. study, a percent reduction of serum antibody concentration against diphtheria and tetanus challenge considered adverse compared to the serum antibody concentration of reference) should be biology-



based and decided also before considering the dataset to be modelled.

- In the absence of a Dref for the endpoint considered, dose-response modelling using model averaging and the default set of models to be fitted to the data will be performed, considering dose zero as not observed and parameter a from the models will be estimated from information on the observed doses, without rescaling. The model uncertainty when estimating parameter a will be limited in case of datasets where the effect goes flat at the lower exposure levels, but may be considered as unacceptable if the curve has not stabilised around the lowest doses.
- In case the BMDL-BMDU confidence interval resulting from the dose response modelling using model averaging is not suitable for the assessment, one may try to get additional information on the background response (parameter a), using prior information, historical data and/or expert knowledge elicitation in order to constrain this parameter. If the outcome of this modelling exercise (i.e. using the Bayesian framework) does not result in a useful Reference Point, the suitability of this dataset to derive a HBGV should be reconsidered.

This approach is considered the most appropriate for both human and animal data in the absence of zero exposure (control) groups; it will be reconsidered once EFSA Panels and Units have accumulated further experience.

4.2.3 Additional considerations related to the Peden-Adams et al. (2008) study

Table 2 in this paper is providing PFOS serum concentration levels for male and female mice resulting from various administered dose of PFOS. For some dose groups, the PFOS serum concentration level is missing. Question was raised whether males and female data can be modelled together or should be considered separately.

The Working Group suggests modelling the internal dose vs. the external dose in order to replace the missing internal dose values, then to perform a covariate analysis to check the assumption that the shape of the dose response for males is identical or sufficiently similar to the one for females, and that males and females PFOS serum concentrations can in that case be combined.

5. Next steps

These minutes will be communicated to the CONTAM Panel as soon as agreed by the working group members so that the Panel can proceed further with its assessment of PFAS in food



In order not to lose the outcome of this discussion and make it easily accessible to EFSA Panels and Units, these concepts will be described in a more formal way in the currently under development SC guidance on appraising and integrating evidence from epidemiological studies for use in EFSA's scientific assessments. It was agreed that the section on modelling would be drafted jointly by the Cross-Cutting Working Group on Benchmark Dose and the SC Working Group on Epidemiology.

These concepts should also be inserted in the SC guidance on the use of the benchmark dose approach on risk assessment, which is planned to be updated in 2020.

6.Any Other Business

The working group was informed about the upcoming update of the Chapter 5 on dose response assessment of the WHO/IPCS Environmental Health Criteria 240. A worldwide consensus on how to perform dose-response assessment was achieved, which needs now to be reflected in the SC guidance on BMD. Discussions are ongoing with the US Agencies (EPA, FDA etc.) and Health Canada to do this exercise jointly in order to ensure further harmonisation on how to perform benchmark dose analysis.



Annex – code used for the simulation reported in section 4.1

ve<-0.7 ni<-4 ng<-100 set.seed(123) g<-sort(runif(ng,0,10)) Nsim<-1000 b0<-0.7 b1<--0.62 y<-matrix(NA,ncol=Nsim,nrow=ng*ni) y1<-matrix(NA,ncol=Nsim,nrow=ng)

confwidth<-function(x,y){ n <- length(y) # Find length of y to use as sample size Im.model <- Im(y ~ x) # Fit linear model

```
# Extract fitted coefficients from model object
b0 <- Im.model$coefficients[1]</li>
b1 <- Im.model$coefficients[2]</li>
```

Find SSE and MSE
sse <- sum((y - Im.model\$fitted.values)^2)
mse <- sse / (n - 2)</pre>

```
t.val <- qt(0.975, n - 2) # Calculate critical t-value
# Fit linear model with extracted coefficients
x_new <- x
y.fit <- b1 * x new + b0
```

```
# Find the standard error of the regression line
se <- sqrt(sum((y - y.fit)^2) / (n - 2)) * sqrt(1 / n + (x - mean(x))^2 / sum((x - mean(x))^2))
```

```
# width of confidence band
width<-t.val * range(se)
return(width)
```

}




```
resFull<-resRed<-matrix(NA,nrow=Nsim,ncol=4)
for (i in 1:Nsim) {
for (j in 1:ng){
 set.seed(1000*i+j)
 error<-rnorm(ni,0,ve)
 y[((((j-1)*ni+1):(j*ni)),i]<-b0+b1*g[j]+error
 y1[j,i]<-mean(y[(((j-1)*ni+1):(j*ni)),i])
}
ImF <- Im(y[,i] ~ rep(g,each=ni))
b0F <- ImF$coefficients[1]
b1F <- ImF$coefficients[2]
ImR <- Im(y1[,i] ~ g)
b0R <- ImR$coefficients[1]
b1R <- ImR$coefficients[2]
resFull[i,]<-c(confwidth(rep(g,each=ni),y[,i]),b0F,b1F)
resRed[i,]<-c(confwidth(g,y1[,i]),b0R,b1R)
```

```
}
```

```
quantile(resFull[,1],probs=c(0.05,0.5,0.95))
quantile(resRed[,1],probs=c(0.05,0.5,0.95))
quantile(resFull[,2],probs=c(0.05,0.5,0.95))
quantile(resRed[,2],probs=c(0.05,0.5,0.95))
quantile(resFull[,3],probs=c(0.05,0.5,0.95))
quantile(resRed[,3],probs=c(0.05,0.5,0.95))
quantile(resFull[,4],probs=c(0.05,0.5,0.95))
quantile(resRed[,4],probs=c(0.05,0.5,0.95))
```

```
hist(resFull[,1],breaks="FD")
hist(resRed[,1],breaks="FD")
```





SCIENTIFIC COMMITTEE

MINUTES OF THE 3rd MEETING OF THE CROSS-CUTTING WORKING GROUP ON BENCHMARK DOSE

Held on 19 and 20 May 2020 via web conference

(Agreed on 3 June 2020)

This meeting, originally scheduled as a physical meeting, was converted into a teleconference to avoid traveling to EFSA in line with the measures established to reduce the risk of coronavirus infection.

Participants

- Working Group Members:
 - Marc Aerts
 - Diane Benford
 - Lutz Edler
 - Thorhallur Halldorsson
 - Wim Mennes
 - Salomon Sand
 - Josef Schlatter (Chair)
 - Wout Slob
- EFSA:

SCER Unit: Bernard Bottex AMU Unit: Jose Cortiñas Abrahantes CONTAM Unit: Marco Binaglia

1. Welcome and apologies for absence

The Secretariat welcomed the participants. It was reminded that the mandate of this working group is to align the SC guidance on the use of the benchmark dose approach in risk assessment with the updated chapter 5 of WHO IPCS EHC 240 and to harmonise as far as possible the EFSA approach for BMD analysis with the approach(es) used by EFSA Partners. This includes:

• Introduction of the assumption that data can be normally distributed

- Further guidance on biologically-based BMR selection
- Harmonisation of the models to be fitted to the data
- Bayesian model averaging as the preferred approach
- Further guidance on how to deal with "difficult" datasets not providing a suitable BMDL BMD confidence interval.

2. Adoption of agenda

The agenda was adopted without changes.

3. Declarations of Interest of Working Groups members

In accordance with EFSA's Policy on Independence¹ and the Decision of the Executive Director on Competing Interest Management^{2,} EFSA screened the Annual Declarations of Interest filled out by the Working Group members invited to the present meeting. No Conflicts of Interest related to the issues discussed in this meeting have been identified during the screening process, and no interests were declared orally by the members at the beginning of this meeting.

4. Scientific topic(s) for discussion

4.1. Update of the SC guidance on the use of the benchmark dose approach in risk assessment³.

In order to harmonise with Chapter 5 of WHO IPCS EHC240 and with the guidance of the US EPA, possibility will be given to assume a normal distribution, in addition to the log-normal distribution recommended in the current guidance document for continuous endpoints, although there was no full consensus in the WG on the desirability of that option. Under the assumption of a log-normal distribution of the endpoint, the dose-response model DRM(x) will be defined as DRM(x) = $e^{\mu(x)}$, while under the assumption of a normal distribution of the endpoint, the dose-response model DRM(x) will be defined as DRM(x) = $e^{\mu(x)}$, while as DRM(x) = $\mu(x)$. The consequences of introducing the normal-distribution assumption, e.g. on the way the parameters of the models can be interpreted from a toxicological point of view, are still to be clarified and agreed by the working group.

The working group also agreed on the BMR being defined as a percent change "q", which could be derived for a fixed response threshold or in relation to the maximum response expected for that endpoint.

The working group also reviewed the progress re. the definition and testing of a unified set of models that can be used indifferently whether the data are continuous or quantal.

5. Next steps and timeframe

The working group identified the following issues to be clarified / sections to be updated in the guidance document:

² http://www.efsa.europa.eu/sites/default/files/corporate_publications/files/competing_interest_management_17.pdf

¹ <u>http://www.efsa.europa.eu/sites/default/files/corporate_publications/files/policy_independence.pdf</u>

³ <u>http://registerofquestions.efsa.europa.eu/roqFrontend/questionLoader?question=EFSA-Q-2020-00137</u>

- **Use of the BMD approach for epidemiological data**: The SC guidance on BMD will clearly state that the principles outlined in this document are applicable to epidemiological data but the document's scope is the modelling of experimental animal data. Important considerations for epi data will be addressed later.
- **NOAEL vs. BMD:** The possibility to shorten the current section in the main text will be explored and discussed at the next working group meeting. The usefulness of the current text for training purpose was acknowledged.
- **Exposed controls:** Following the specific question received from the CONTAM Panel in relation to the assessment of PFAS (see minutes 1st meeting of the cross-cutting working group on BMD), the working group identified the need to clarify better in the guidance how to deal with datasets with no zero exposure (background response estimated by extrapolation).
- **Excluding datapoints from the BMD analysis:** the guidance will describe and explain clearly if/when data points can be excluded from a dataset when doing a BMD analysis.
- Risk characterisation / BMD confidence interval: further guidance will be provided on how to deal with datasets leading to BMDLs and/or BMD confidence intervals not suitable for Risk Manager's needs (i.e. BMDL too low or BMD confidence interval too large).
- **Potency comparison:** the current section will be further expanded, including discussion on differences in sensitivity
- **Ordinal data:** The current guidance is focussing on continuous and quantal data. Further details will be added regarding the BMD analysis of ordinal data.
- **Specification of BMR:** The section will be redrafted, following the decision tree of the updated chapter 5 of WHO IPCS EHC 240, i.e. start with Tier 1 (use of internationally agreed BMRs (percent change), which should be biologically based), then Tier 2 (expert decision on the BMR to be used). The statistics-based tools available to suggest possible values for q (1 SD, hybrid approach, ES-theory, etc.) will be briefly introduced.
- **Model formulation:** Easy-to-read sections describing the unified set of models and introducing Bayesian model averaging as the preferred approach for BMD analysis will be drafted.

6. Next meeting(s)

- 1 & 2 September 2020, starting at 10.00 on the 1st and finishing at 12.30 on the 2nd; webconference
- 17 & 18 November 2020, starting at 10.00 on the 17th and finishing at 12.30 on the 18th; webconference





SCIENTIFIC COMMITTEE

MINUTES OF THE 2nd MEETING OF THE CROSS-CUTTING WORKING GROUP ON BENCHMARK DOSE

Held on 12th March 2020 via web conference

(Agreed on 25 March 2020)

Participants

- Working Group Members:
 - Marc Aerts
 - Lutz Edler
 - Thorhallur Halldorsson
 - Wim Mennes
 - Salomon Sand
 - Josef Schlatter
 - Wout Slob
- EFSA:
 SCER Unit: Bernard Bottex
 AMU Unit: Jose Cortiñas Abrahantes

1. Welcome and apologies for absence

The Secretariat welcomed the participants. Apologies were received from Diane Benford.

2. Adoption of agenda

The agenda was adopted without changes.

3. Declarations of Interest of Working Groups members





In accordance with EFSA's Policy on Independence¹ and the Decision of the Executive Director on Competing Interest Management^{2,} EFSA screened the Annual Declarations of Interest filled out by the Working Group members invited to the present meeting. No Conflicts of Interest related to the issues discussed in this meeting have been identified during the screening process, and no interests were declared orally by the members at the beginning of this meeting.

4. Scientific topic(s) for discussion

4.1. Update of the SC guidance on the use of the benchmark dose approach in risk assessment³.

The working group was updated on the developments re. dose response assessment methods since the publication of the last version of the SC guidance on BMD (January 2017). In this respect, a summary of the ongoing update of the chapter 5 of WHO/IPCS Environmental Health Criteria 240 was given. This chapter was drafted by an international group of experts with the aim to reach consensus on how to perform dose response assessment and benchmark dose modelling.

The Scientific Committee was requested to update its guidance on the use of the benchmark dose in risk assessment, so that the approach recommended to EFSA Panels and Units is in line with the WHO document.

The working group distributed the various sections of the SC Guidance among its members, with the task to start updating them for the next meeting.

5. Next meeting(s)

A Doodle poll will be circulated to fix the meeting dates for 2020.

¹ <u>http://www.efsa.europa.eu/sites/default/files/corporate_publications/files/policy_independence.pdf</u>

² <u>http://www.efsa.europa.eu/sites/default/files/corporate_publications/files/competing_interest_management_17.pdf</u> ³ <u>http://registerofquestions.efsa.europa.eu/rogFrontend/questionLoader?question=EFSA-Q-2020-00137</u>



Minutes of the 1st meeting of the EFSA Cross-Cutting Working Group on Benchmark Dose

Held on 5 and 6 September 2019 in Parma (Agreed on 23 September 2019)

Participants

Working Group Members:

- Marc Aerts
- Diane Benford¹
- Lutz Edler
- Thorhallur Halldorsson
- Wim Mennes
- Salomon Sand²
- Josef Schlatter
- Wout Slob²

EFSA

- Marco Binaglia
- Bernard Bottex (Chair)
- Jose Cortiñas Abrahantes

¹ Attended via webconference both days

 $^{^2}$ Attended via webconference on day 1



1. Welcome and apologies for absence

The Chair welcomed the participants.

2. Adoption of agenda

The agenda was adopted without changes.

3. Declarations of Interest of Working Groups members

In accordance with EFSA's Policy on Independence and Scientific Decision-Making Processes³ and the Decision of the Executive Director on Declarations of Interest⁴, EFSA screened the Annual Declaration of Interest and the Specific Declaration of Interest filled in by the working group members invited for the present meeting. No Conflicts of Interest related to the issues discussed in this meeting have been identified during the screening process or at the Oral Declaration of Interest at the beginning of this meeting.

³ <u>http://www.efsa.europa.eu/en/keydocs/docs/independencepolicy.pdf</u>

⁴ <u>http://www.efsa.europa.eu/en/keydocs/docs/independencerules2014.pdf</u>



4.Scientific topic(s) for discussion

The EFSA Cross-Cutting Working Group on Benchmark Dose has received a request for assistance from the Chair of the CONTAM Panel in relation to the ongoing assessment of polyfluoroalkyl substances (PFAs) in food. The cross-cutting working group is more specifically requested to provide advice on the following issues:

- Adequacy of using 102 points (groups of four children) instead of deciles for the modelling
- How to perform dose-response modelling in absence of control group with zero exposure. Proposal has been made by the CONTAM Panel to use dose scaling (subtracting the lowest concentration from each observation).

Three datasets have been provided: the Grandjean et al. (2012) study, looking at the association between serum concentrations of perfluorooctanesulfonic acid (PFOS) in children and reduced antibody response following vaccination; and two animal studies, Peden-Adams et al. (2008) and Dong et al. (2009), both studies showing a dose-related suppression of humoral immunity in mice exposed to PFOS.

4.1 Use of 102 groups of 4 children as 102 individual data points

The working group confirmed the added value of using the 102 points instead of deciles, as the more points are available for fitting mathematical models, the less model uncertainty one will get.

Considering the fact that these 102 points are actually groups of 4 children showing similar exposure levels to PFOS, a member of the crosscutting working group performed a small simulation (see annex) looking at the impact of ignoring the information on standard deviation within each group for linear models considering the responses to be normally distributed with constant variance. The working group indeed anticipated that the loss of information because modelling less data (102 instead of 440, i.e. broader intervals) is compensated by the grouping of 4 points in one (variability is shrinked given that the means per group is used). The simulation confirmed that, under the setting of the simulation, ignoring the information on standard deviations within each group does not substantially change the estimation of the dose-response parameters (intercept and slopes). Of course, having individual data is to be preferred case, as particular model assumptions (e.g. normality in any assumptions) cannot be checked on grouped data.

4.2 Modelling datasets with no zero exposure

In order to evaluate dose-response data (e.g. by dose-response modelling as described in the SC guidance on the use of the benchmark dose



approach in risk assessment), the datasets should preferably be composed of a control group (effect measured at zero exposure) and a number of tested doses, such that the resulting Reference Point (or Point of Departure) falls within the observed dose range or is close to the applied non-zero doses.

For the three datasets provided by CONTAM, the lowest observed PFOS serum concentration levels are always greater than zero. The absence of controls with zero PFOS in serum implies that the background response is estimated by extrapolation. In most datasets, this model-dependent estimate is highly uncertain, and hence the estimated BMD is highly uncertain as well.

4.2.1 Use of dose scaling

The working group disagreed with the approach taken by the Panel, consisting in subtracting the lowest concentration from each observation. The lowest PFOS observation is study-dependent, and will be different should the same study be repeated in exactly the same conditions. As a consequence, the Reference Point and resulting Health-Based Guidance Value (HBGV) derived from this dataset will also be study-dependent.

4.2.2 Proposed solution

The working group underlined from the beginning the importance of providing a solution on the methodology to be applied, instead of a dataset-specific solution, so that the same approach can be applied consistently by the EFSA Panels and Units, should the same issue occur in the future.

Considering point 4.2.1 of these minutes, as well as the two decision trees on how to perform dose-response modelling presented in the EFSA guidance on benchmark dose and currently being developed by WHO for its updated chapter 5 on dose response assessment of WHO/IPCS EHC 240, the working group suggests the following stepwise approach for datasets without zero exposure:

 Ahead of any consideration of the data available, is it possible to identify a dose of reference (Dref), in this particular case, a level of exposure to PFOS that is not associated with any particular adverse effect? This Dref is based on prior knowledge. If such a Dref is available, it will be used as "zero dose" for the modelling. The value of the Dref for a specific endpoint is fixed until new information has been generated that justify modifying this value. As a reminder, the identification of the BMR (e.g., for the Grandjean et al. study, a percent reduction of serum antibody concentration against diphtheria and tetanus challenge considered adverse compared to the serum antibody concentration of reference) should be biology-



based and decided also before considering the dataset to be modelled.

- In the absence of a Dref for the endpoint considered, dose-response modelling using model averaging and the default set of models to be fitted to the data will be performed, considering dose zero as not observed and parameter a from the models will be estimated from information on the observed doses, without rescaling. The model uncertainty when estimating parameter a will be limited in case of datasets where the effect goes flat at the lower exposure levels, but may be considered as unacceptable if the curve has not stabilised around the lowest doses.
- In case the BMDL-BMDU confidence interval resulting from the dose response modelling using model averaging is not suitable for the assessment, one may try to get additional information on the background response (parameter a), using prior information, historical data and/or expert knowledge elicitation in order to constrain this parameter. If the outcome of this modelling exercise (i.e. using the Bayesian framework) does not result in a useful Reference Point, the suitability of this dataset to derive a HBGV should be reconsidered.

This approach is considered the most appropriate for both human and animal data in the absence of zero exposure (control) groups; it will be reconsidered once EFSA Panels and Units have accumulated further experience.

4.2.3 Additional considerations related to the Peden-Adams et al. (2008) study

Table 2 in this paper is providing PFOS serum concentration levels for male and female mice resulting from various administered dose of PFOS. For some dose groups, the PFOS serum concentration level is missing. Question was raised whether males and female data can be modelled together or should be considered separately.

The Working Group suggests modelling the internal dose vs. the external dose in order to replace the missing internal dose values, then to perform a covariate analysis to check the assumption that the shape of the dose response for males is identical or sufficiently similar to the one for females, and that males and females PFOS serum concentrations can in that case be combined.

5. Next steps

These minutes will be communicated to the CONTAM Panel as soon as agreed by the working group members so that the Panel can proceed further with its assessment of PFAS in food



In order not to lose the outcome of this discussion and make it easily accessible to EFSA Panels and Units, these concepts will be described in a more formal way in the currently under development SC guidance on appraising and integrating evidence from epidemiological studies for use in EFSA's scientific assessments. It was agreed that the section on modelling would be drafted jointly by the Cross-Cutting Working Group on Benchmark Dose and the SC Working Group on Epidemiology.

These concepts should also be inserted in the SC guidance on the use of the benchmark dose approach on risk assessment, which is planned to be updated in 2020.

6.Any Other Business

The working group was informed about the upcoming update of the Chapter 5 on dose response assessment of the WHO/IPCS Environmental Health Criteria 240. A worldwide consensus on how to perform dose-response assessment was achieved, which needs now to be reflected in the SC guidance on BMD. Discussions are ongoing with the US Agencies (EPA, FDA etc.) and Health Canada to do this exercise jointly in order to ensure further harmonisation on how to perform benchmark dose analysis.



Annex – code used for the simulation reported in section 4.1

ve<-0.7 ni<-4 ng<-100 set.seed(123) g<-sort(runif(ng,0,10)) Nsim<-1000 b0<-0.7 b1<--0.62 y<-matrix(NA,ncol=Nsim,nrow=ng*ni) y1<-matrix(NA,ncol=Nsim,nrow=ng)

confwidth<-function(x,y){ n <- length(y) # Find length of y to use as sample size Im.model <- Im(y ~ x) # Fit linear model

```
# Extract fitted coefficients from model object
b0 <- Im.model$coefficients[1]</li>
b1 <- Im.model$coefficients[2]</li>
```

Find SSE and MSE
sse <- sum((y - Im.model\$fitted.values)^2)
mse <- sse / (n - 2)</pre>

```
t.val <- qt(0.975, n - 2) # Calculate critical t-value
# Fit linear model with extracted coefficients
x_new <- x
y.fit <- b1 * x new + b0
```

```
# Find the standard error of the regression line
se <- sqrt(sum((y - y.fit)^2) / (n - 2)) * sqrt(1 / n + (x - mean(x))^2 / sum((x - mean(x))^2))
```

```
# width of confidence band
width<-t.val * range(se)
return(width)
```

}



```
resFull<-resRed<-matrix(NA,nrow=Nsim,ncol=4)
for (i in 1:Nsim) {
for (j in 1:ng){
 set.seed(1000*i+j)
 error<-rnorm(ni,0,ve)
 y[((((j-1)*ni+1):(j*ni)),i]<-b0+b1*g[j]+error
 y1[j,i]<-mean(y[(((j-1)*ni+1):(j*ni)),i])
}
ImF <- Im(y[,i] ~ rep(g,each=ni))
b0F <- ImF$coefficients[1]
b1F <- ImF$coefficients[2]
ImR <- Im(y1[,i] ~ g)
b0R <- ImR$coefficients[1]
b1R <- ImR$coefficients[2]
resFull[i,]<-c(confwidth(rep(g,each=ni),y[,i]),b0F,b1F)
resRed[i,]<-c(confwidth(g,y1[,i]),b0R,b1R)
```

```
}
```

```
quantile(resFull[,1],probs=c(0.05,0.5,0.95))
quantile(resRed[,1],probs=c(0.05,0.5,0.95))
quantile(resFull[,2],probs=c(0.05,0.5,0.95))
quantile(resRed[,2],probs=c(0.05,0.5,0.95))
quantile(resFull[,3],probs=c(0.05,0.5,0.95))
quantile(resRed[,3],probs=c(0.05,0.5,0.95))
quantile(resFull[,4],probs=c(0.05,0.5,0.95))
quantile(resRed[,4],probs=c(0.05,0.5,0.95))
```

```
hist(resFull[,1],breaks="FD")
hist(resRed[,1],breaks="FD")
```





SCIENTIFIC COMMITTEE AND EMERGING RISKS UNIT

SCIENTIFIC COMMITTEE

MINUTES OF THE 2nd MEETING OF THE CROSS-CUTTING WORKING GROUP ON BENCHMARK DOSE

Held on 12th March 2020 via web conference

(Agreed on 25 March 2020)

Participants

- Working Group Members:
 - Marc Aerts
 - Lutz Edler
 - Thorhallur Halldorsson
 - Wim Mennes
 - Salomon Sand
 - Josef Schlatter
 - Wout Slob
- EFSA:
 SCER Unit: Bernard Bottex
 AMU Unit: Jose Cortiñas Abrahantes

1. Welcome and apologies for absence

The Secretariat welcomed the participants. Apologies were received from Diane Benford.

2. Adoption of agenda

The agenda was adopted without changes.

3. Declarations of Interest of Working Groups members





In accordance with EFSA's Policy on Independence¹ and the Decision of the Executive Director on Competing Interest Management^{2,} EFSA screened the Annual Declarations of Interest filled out by the Working Group members invited to the present meeting. No Conflicts of Interest related to the issues discussed in this meeting have been identified during the screening process, and no interests were declared orally by the members at the beginning of this meeting.

4. Scientific topic(s) for discussion

4.1. Update of the SC guidance on the use of the benchmark dose approach in risk assessment³.

The working group was updated on the developments re. dose response assessment methods since the publication of the last version of the SC guidance on BMD (January 2017). In this respect, a summary of the ongoing update of the chapter 5 of WHO/IPCS Environmental Health Criteria 240 was given. This chapter was drafted by an international group of experts with the aim to reach consensus on how to perform dose response assessment and benchmark dose modelling.

The Scientific Committee was requested to update its guidance on the use of the benchmark dose in risk assessment, so that the approach recommended to EFSA Panels and Units is in line with the WHO document.

The working group distributed the various sections of the SC Guidance among its members, with the task to start updating them for the next meeting.

5. Next meeting(s)

A Doodle poll will be circulated to fix the meeting dates for 2020.

¹ <u>http://www.efsa.europa.eu/sites/default/files/corporate_publications/files/policy_independence.pdf</u>

² <u>http://www.efsa.europa.eu/sites/default/files/corporate_publications/files/competing_interest_management_17.pdf</u> ³ <u>http://registerofquestions.efsa.europa.eu/rogFrontend/questionLoader?question=EFSA-Q-2020-00137</u>



SCIENTIFIC COMMITTEE AND EMERGING RISKS UNIT

Minutes of the 1st meeting of the EFSA Cross-Cutting Working Group on Benchmark Dose

Held on 5 and 6 September 2019 in Parma (Agreed on 23 September 2019)

Participants

Working Group Members:

- Marc Aerts
- Diane Benford¹
- Lutz Edler
- Thorhallur Halldorsson
- Wim Mennes
- Salomon Sand²
- Josef Schlatter
- Wout Slob²

EFSA

- Marco Binaglia
- Bernard Bottex (Chair)
- Jose Cortiñas Abrahantes

¹ Attended via webconference both days

 $^{^2}$ Attended via webconference on day 1



1. Welcome and apologies for absence

The Chair welcomed the participants.

2. Adoption of agenda

The agenda was adopted without changes.

3. Declarations of Interest of Working Groups members

In accordance with EFSA's Policy on Independence and Scientific Decision-Making Processes³ and the Decision of the Executive Director on Declarations of Interest⁴, EFSA screened the Annual Declaration of Interest and the Specific Declaration of Interest filled in by the working group members invited for the present meeting. No Conflicts of Interest related to the issues discussed in this meeting have been identified during the screening process or at the Oral Declaration of Interest at the beginning of this meeting.

³ <u>http://www.efsa.europa.eu/en/keydocs/docs/independencepolicy.pdf</u>

⁴ <u>http://www.efsa.europa.eu/en/keydocs/docs/independencerules2014.pdf</u>



4.Scientific topic(s) for discussion

The EFSA Cross-Cutting Working Group on Benchmark Dose has received a request for assistance from the Chair of the CONTAM Panel in relation to the ongoing assessment of polyfluoroalkyl substances (PFAs) in food. The cross-cutting working group is more specifically requested to provide advice on the following issues:

- Adequacy of using 102 points (groups of four children) instead of deciles for the modelling
- How to perform dose-response modelling in absence of control group with zero exposure. Proposal has been made by the CONTAM Panel to use dose scaling (subtracting the lowest concentration from each observation).

Three datasets have been provided: the Grandjean et al. (2012) study, looking at the association between serum concentrations of perfluorooctanesulfonic acid (PFOS) in children and reduced antibody response following vaccination; and two animal studies, Peden-Adams et al. (2008) and Dong et al. (2009), both studies showing a dose-related suppression of humoral immunity in mice exposed to PFOS.

4.1 Use of 102 groups of 4 children as 102 individual data points

The working group confirmed the added value of using the 102 points instead of deciles, as the more points are available for fitting mathematical models, the less model uncertainty one will get.

Considering the fact that these 102 points are actually groups of 4 children showing similar exposure levels to PFOS, a member of the crosscutting working group performed a small simulation (see annex) looking at the impact of ignoring the information on standard deviation within each group for linear models considering the responses to be normally distributed with constant variance. The working group indeed anticipated that the loss of information because modelling less data (102 instead of 440, i.e. broader intervals) is compensated by the grouping of 4 points in one (variability is shrinked given that the means per group is used). The simulation confirmed that, under the setting of the simulation, ignoring the information on standard deviations within each group does not substantially change the estimation of the dose-response parameters (intercept and slopes). Of course, having individual data is to be preferred case, as particular model assumptions (e.g. normality in any assumptions) cannot be checked on grouped data.

4.2 Modelling datasets with no zero exposure

In order to evaluate dose-response data (e.g. by dose-response modelling as described in the SC guidance on the use of the benchmark dose



approach in risk assessment), the datasets should preferably be composed of a control group (effect measured at zero exposure) and a number of tested doses, such that the resulting Reference Point (or Point of Departure) falls within the observed dose range or is close to the applied non-zero doses.

For the three datasets provided by CONTAM, the lowest observed PFOS serum concentration levels are always greater than zero. The absence of controls with zero PFOS in serum implies that the background response is estimated by extrapolation. In most datasets, this model-dependent estimate is highly uncertain, and hence the estimated BMD is highly uncertain as well.

4.2.1 Use of dose scaling

The working group disagreed with the approach taken by the Panel, consisting in subtracting the lowest concentration from each observation. The lowest PFOS observation is study-dependent, and will be different should the same study be repeated in exactly the same conditions. As a consequence, the Reference Point and resulting Health-Based Guidance Value (HBGV) derived from this dataset will also be study-dependent.

4.2.2 Proposed solution

The working group underlined from the beginning the importance of providing a solution on the methodology to be applied, instead of a dataset-specific solution, so that the same approach can be applied consistently by the EFSA Panels and Units, should the same issue occur in the future.

Considering point 4.2.1 of these minutes, as well as the two decision trees on how to perform dose-response modelling presented in the EFSA guidance on benchmark dose and currently being developed by WHO for its updated chapter 5 on dose response assessment of WHO/IPCS EHC 240, the working group suggests the following stepwise approach for datasets without zero exposure:

 Ahead of any consideration of the data available, is it possible to identify a dose of reference (Dref), in this particular case, a level of exposure to PFOS that is not associated with any particular adverse effect? This Dref is based on prior knowledge. If such a Dref is available, it will be used as "zero dose" for the modelling. The value of the Dref for a specific endpoint is fixed until new information has been generated that justify modifying this value. As a reminder, the identification of the BMR (e.g., for the Grandjean et al. study, a percent reduction of serum antibody concentration against diphtheria and tetanus challenge considered adverse compared to the serum antibody concentration of reference) should be biology-



based and decided also before considering the dataset to be modelled.

- In the absence of a Dref for the endpoint considered, dose-response modelling using model averaging and the default set of models to be fitted to the data will be performed, considering dose zero as not observed and parameter a from the models will be estimated from information on the observed doses, without rescaling. The model uncertainty when estimating parameter a will be limited in case of datasets where the effect goes flat at the lower exposure levels, but may be considered as unacceptable if the curve has not stabilised around the lowest doses.
- In case the BMDL-BMDU confidence interval resulting from the dose response modelling using model averaging is not suitable for the assessment, one may try to get additional information on the background response (parameter a), using prior information, historical data and/or expert knowledge elicitation in order to constrain this parameter. If the outcome of this modelling exercise (i.e. using the Bayesian framework) does not result in a useful Reference Point, the suitability of this dataset to derive a HBGV should be reconsidered.

This approach is considered the most appropriate for both human and animal data in the absence of zero exposure (control) groups; it will be reconsidered once EFSA Panels and Units have accumulated further experience.

4.2.3 Additional considerations related to the Peden-Adams et al. (2008) study

Table 2 in this paper is providing PFOS serum concentration levels for male and female mice resulting from various administered dose of PFOS. For some dose groups, the PFOS serum concentration level is missing. Question was raised whether males and female data can be modelled together or should be considered separately.

The Working Group suggests modelling the internal dose vs. the external dose in order to replace the missing internal dose values, then to perform a covariate analysis to check the assumption that the shape of the dose response for males is identical or sufficiently similar to the one for females, and that males and females PFOS serum concentrations can in that case be combined.

5. Next steps

These minutes will be communicated to the CONTAM Panel as soon as agreed by the working group members so that the Panel can proceed further with its assessment of PFAS in food



In order not to lose the outcome of this discussion and make it easily accessible to EFSA Panels and Units, these concepts will be described in a more formal way in the currently under development SC guidance on appraising and integrating evidence from epidemiological studies for use in EFSA's scientific assessments. It was agreed that the section on modelling would be drafted jointly by the Cross-Cutting Working Group on Benchmark Dose and the SC Working Group on Epidemiology.

These concepts should also be inserted in the SC guidance on the use of the benchmark dose approach on risk assessment, which is planned to be updated in 2020.

6.Any Other Business

The working group was informed about the upcoming update of the Chapter 5 on dose response assessment of the WHO/IPCS Environmental Health Criteria 240. A worldwide consensus on how to perform dose-response assessment was achieved, which needs now to be reflected in the SC guidance on BMD. Discussions are ongoing with the US Agencies (EPA, FDA etc.) and Health Canada to do this exercise jointly in order to ensure further harmonisation on how to perform benchmark dose analysis.



Annex – code used for the simulation reported in section 4.1

ve<-0.7 ni<-4 ng<-100 set.seed(123) g<-sort(runif(ng,0,10)) Nsim<-1000 b0<-0.7 b1<--0.62 y<-matrix(NA,ncol=Nsim,nrow=ng*ni) y1<-matrix(NA,ncol=Nsim,nrow=ng)

confwidth<-function(x,y){ n <- length(y) # Find length of y to use as sample size Im.model <- Im(y ~ x) # Fit linear model

```
# Extract fitted coefficients from model object
b0 <- Im.model$coefficients[1]</li>
b1 <- Im.model$coefficients[2]</li>
```

Find SSE and MSE
sse <- sum((y - Im.model\$fitted.values)^2)
mse <- sse / (n - 2)</pre>

```
t.val <- qt(0.975, n - 2) # Calculate critical t-value
# Fit linear model with extracted coefficients
x_new <- x
y.fit <- b1 * x new + b0
```

```
# Find the standard error of the regression line
se <- sqrt(sum((y - y.fit)^2) / (n - 2)) * sqrt(1 / n + (x - mean(x))^2 / sum((x - mean(x))^2))
```

```
# width of confidence band
width<-t.val * range(se)
return(width)
```

}



```
resFull<-resRed<-matrix(NA,nrow=Nsim,ncol=4)
for (i in 1:Nsim) {
for (j in 1:ng){
 set.seed(1000*i+j)
 error<-rnorm(ni,0,ve)
 y[((((j-1)*ni+1):(j*ni)),i]<-b0+b1*g[j]+error
 y1[j,i]<-mean(y[(((j-1)*ni+1):(j*ni)),i])
}
ImF <- Im(y[,i] ~ rep(g,each=ni))
b0F <- ImF$coefficients[1]
b1F <- ImF$coefficients[2]
ImR <- Im(y1[,i] ~ g)
b0R <- ImR$coefficients[1]
b1R <- ImR$coefficients[2]
resFull[i,]<-c(confwidth(rep(g,each=ni),y[,i]),b0F,b1F)
resRed[i,]<-c(confwidth(g,y1[,i]),b0R,b1R)
```

```
}
```

```
quantile(resFull[,1],probs=c(0.05,0.5,0.95))
quantile(resRed[,1],probs=c(0.05,0.5,0.95))
quantile(resFull[,2],probs=c(0.05,0.5,0.95))
quantile(resRed[,2],probs=c(0.05,0.5,0.95))
quantile(resFull[,3],probs=c(0.05,0.5,0.95))
quantile(resRed[,3],probs=c(0.05,0.5,0.95))
quantile(resFull[,4],probs=c(0.05,0.5,0.95))
quantile(resRed[,4],probs=c(0.05,0.5,0.95))
```

```
hist(resFull[,1],breaks="FD")
hist(resRed[,1],breaks="FD")
```